

The best and most cost-efficient solution for extraction of hazardous airborne contaminants, in applications where small, flexible and easy-to-use arms are required.



Nederman FX2 arms are made of lightweight anodized aluminium sections, with two or three adjustable, composite friction joints. Offering strength and durability combined with easy handling, they can be used in many types of environment. They are especially suitable for applications where small, flexible and easy-to-use arms

The arm is designed for use in electronic environments where there is a risk of electrostatic discharges. The ESD/EX can also be used for certain applications in potentially explosive atmospheres. Recommended for use in zone 1, 2 and 21, 22.

- · Optimal efficiency and low noise provides safe and quiet working environment
- · Ceilings, walls and floors or fixed to worktops mountings and cut2fit extension profile gives maximum installation flexibility
- The two outermost arm joints can rotate and swivel through 360°, which gives the unique maneuverability
- The lean, smooth and aesthetic design allows arms to fit in well in any environment without compromising its durability and reliability
- · Highly integrated products that save customers' time and costs, as well as providing the reliability and functionality to deliver a better performance

Product name	BenchTop Extraction Arm FX2 75 ESD/EX		
Noise level (dB(A))	58 dB(A) at 140 cfm		
Installation	Indoor		
Material	Tubes in anodized aluminium. Joints in conductive PP plastic. Duct connector in conductive EPDM rubber. Minihood in conductive PP plastic.		
Fume temperature	max 70°C		
Extraction arm diameter (in)	3 in.		
Airflow (CFM)	65 cfm - 150 cfm		
Arm length (ft)			





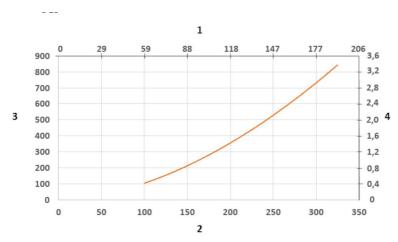


Image	Description	Weight (lbs)	Model
	FX2-ESD/EX-D75-L1100-Up-Low	7.0 lbs	70603944
	FX2-ESD/EX-D75-L1100-Down-Low	7.0 lbs	70604144
end?	FX2-ESD/EX-D75-L1100-Down-Through	5.7 lbs	70604244
	FX2-ESD/EX-D75-L1500-Up-Low	7.5 lbs	70604344
	FX2-ESD/EX-D75-L1500-Down-Low	7.5 lbs	70604544
end?	FX2-ESD/EX-D75-L1500-Down-Through	6.2 lbs	70604644



	Accessory	Part No
	FX-Bracket kit-D50/75/100-L190	70501144
	FFX2-Bracket kit-D50/75/100-L500	70377042
	FX2-Wall BRKT kit-Flat-L190-Black. Complete mounting kit, with flat wall bracke,190 mm (7.48 inch) extension profile and associated parts, for mounting FX2 50/75/100 arms with 250 mm (9.84 inch) from the vertical centre line of the arm to the wall.	70377044
	FX2-Bench bracket kit-D50/75/100, Complete mounting kit for mounting FX2 50/75/100 arms on the bench edge.	70501444
0	FX-Classic bracket-D50/75/100. The classic bracket should be used together with Cut2fit extension profile for mounting FX2 50/75/100 arms on the ceiling, wall, floor or on top of other horizontal surface.	70501244
	FX-Cut2fit extension-L1100. Cut2fit extension could be cut at any length and should be assembled together with the classic bracket for mounting FX2 50/75/100 arms on the ceiling or wall.	70501344
	FX-Cut2fit extension-L2200	70374600
(iii = 36)	FX-Ceiling cover plate. Cover false/dropped ceiling openings caused by both extension profile and ducting.	70502644
	FX2-Ceiling cover plate-PLUS	70377045
	FX-Combi hood-ESD/EX-D50/75/100. Black combi hood, made of conductive ABS plastic, is designed to capture low energy contamiants which is explosive or has a risk of electrostatic discharges. It can be attached directly on minihood, irrespective of arm size. The ergonomics of handle design on both sides of the hood make it easier to maneuver.	70500244
A see	FX-Dome hood-ESD/EX-D50/75/100. Black dome hood, made of conductive ABS plastic, is designed to capture high dispersion contaminants, which is explosive or has a risk of electrostatic discharges. It can be attached directly on minihood, irrespective of arm size. The ergonomics of handle design on both sides of the hood make it easier to maneuver.	70376983
S. P. S.	FX-Metal hood-ESD/EX-D50/75/100. ESD conductive black metal hood, made of anodized aluminum, is designed to capture contamiants in high temperature, aggressive fume where corrosion resistance must be assured or explosive dust splatter. It can be attached directly on minihood, irrespective of arm size.	70500544
A THE	FX-Flange hood-ESD/EX-D50/75/100. Black flange hood, made of conductive ABS plastic, is designed to maximize the capture zone without hinder objects on the bench or the user. It can be attached directly on minihood, irrespective of arm size.	70502944
	FX2-Duct connector-ESD/EX-D75	70377039
	FX2-Al duct-L1000-D75/100toD100. Aluminum duct with 100 mm (4 inch) diameter and 1000 mm (39.37 inch) length is designed to replace vertical ventilation duct above the swivel of FX2 75/100 arm. This is a good looking alternative to standard, ventilation duct.	70377058
	FX2-Al duct-L2000-D75/100toD100. Aluminum duct with 100 mm (4 inch) diameter and 2000 mm (78.74 inch) length is designed to replace vertical ventilation duct above the swivel of FX2 75/100 arm. This is a good looking alternative to standard, ventilation duct.	70377059
6	FX2-Hose support ring-D75	70377067
6	FX2-Hose support ring-D100. Place into the 100 mm (4 inch) hose to support the connection between the hose and the duct connector of the arm. A must to connect the hose to arm.	70377068



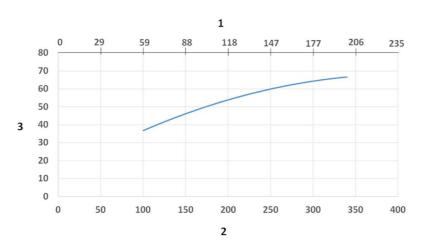


Pressure Drop diagram:

- 1) X- Axis: Air Flow Rate (cfm)
- 2) X- Axis: Air Flow Rate (m/h)

3) Y-Axis: Static Pressure Drop (Pa)4) Y-Axis: Static Pressure Drop (in. wg.)

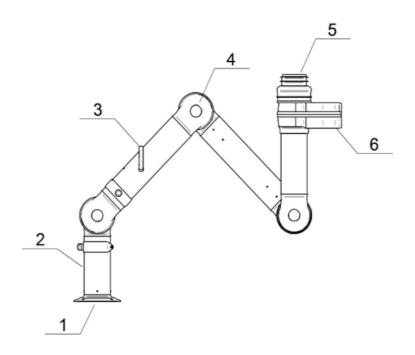




Sound Level diagram:

- 1) X- Axis: Air Flow Rate (cfm)
- 2) X- Axis: Air Flow Rate (m/h)
- 3) Y-Axis: Sound Pressure Level (dB) (A))

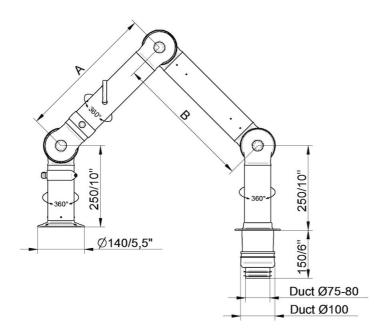




Material:

- 1) Flange: Conductive PP plastic
- 2) Tubes: Aluminum, anodized 10 μm
- 3) Damper adjustment handle: Aluminum: anodized 10 µm Internal spring: Stainless steel Damper blade: Conductive TP & PP plastic
- Joints conductive: PP plastic with glass fibre reinforcement
 Plastic rings conductive: PP plastic with glass fibre reinforcement
 Axial locking rings conductive: PP plastic with glass fibre reinforcement
 Adjustment knobs: PA & EDS plastic
 Threaded shaft inside joints: Stainless Steel
- 5) Duct connector: conductive EPDM Rubber
- Swivel: Aluminum, conductive powder coating
 Rivets: Aluminum
 Bearings swivel condutive: PP plastic with glass fibre reinforcement





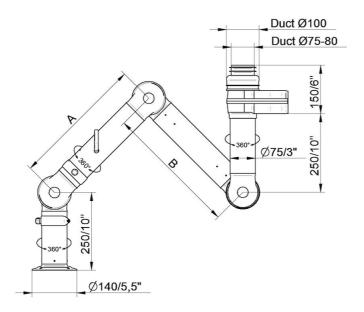
• FX2-ESD/EX-D75-L1100-Down-Through Part number: 70604244 Max. working radius: 1090 mm (42,9 in) A: 420 mm (16,5 in) B: 420 mm (16,5 in)

• FX2-ESD/EX-D75-L1500-Down-Through Part number: 70604644 Max. working radius: 1450 mm (57,1 in) A: 500 mm (19,7 in) B: 700 mm (27,5 in)



31-12-2020

BenchTop Extraction Arm FX2 75 ESD/EX



• FX2-ESD/EX-D75-L1100-Up-Low Part number: 70603944

Max. working radius: 1090 mm (42,9 in)

A: 420 mm (16,5 in) B: 420 mm (16,5 in)

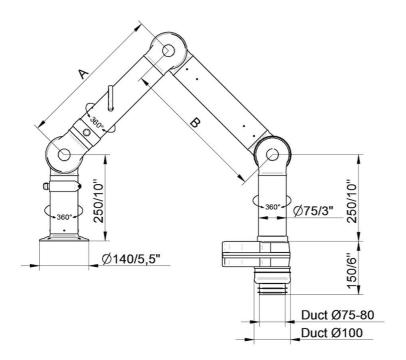
• FX2-ESD/EX-D75-L1500-Up-Low

Part number: 70604344

Max. working radius: 1450 mm (57,1 in)

A: 500 mm (19,7 in) B: 700 mm (27,5 in)





• FX2-ESD/EX-D75-L1100-Down-Low

Part number: 70604144

Max. working radius: 1090 mm (42,9 in)

A: 420 mm (16,5 in) B: 420 mm (16,5 in)

• FX2-ESD/EX-D75-L1500-Down-Low

Part number: 70604544

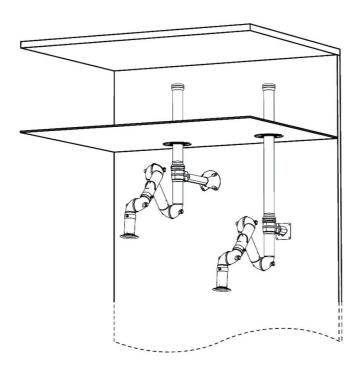
Max. working radius: 1450 mm (57,1 in)

A: 500 mm (19,7 in) B: 700 mm (27,5 in)



31-12-2020

BenchTop Extraction Arm FX2 75 ESD/EX



Wall mounting examples:

Left: FX2-Up-Low arm with following accessories:

-FX2-Bracket kit-D-50/75/100-L500

-FX2-Ceiling cover plate-PLUS

-FX2-Alu duct

-FX2-Duct connector-ESD/EX-D100

Right: FX2-Up-Low arm with following accessories:

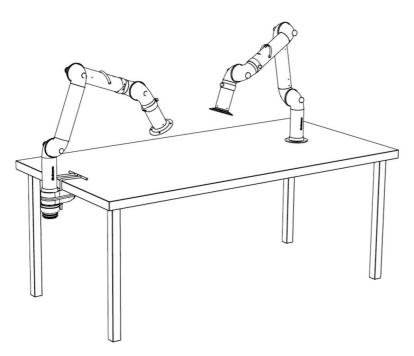
-FX2-Wall BRKT kit-Flat-L190-Black

-FX2-Ceiling cover plate-PLUS

-FX2-Alu duct

-FX2-Duct connector-ESD/EX-D100

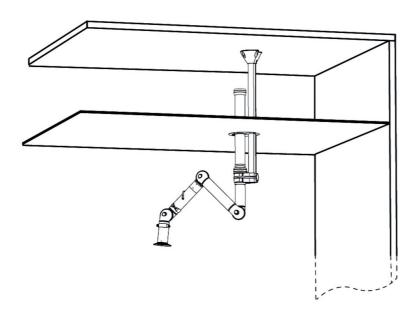




Bench mounting examples: Left: FX2-Down-Low arm with following accessories: -FX2-Bench bracket kit-D-50/75/100

Right: FX2-Down-Through arm





Ceiling mounting example:

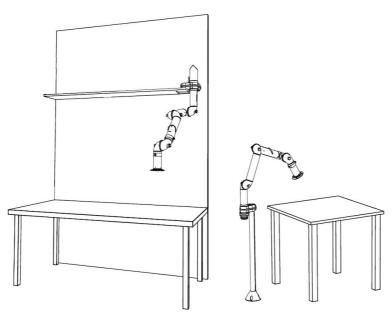
FX2-Up-Low arm with following accessories:

- -FX-Classic bracket
- -FX-Cut2fit extension-L1100
- -FX2-Alu duct
- -FX2-Duct connector-ESD/EX-D100
- -FX-Ceiling cover plate



31-12-2020

BenchTop Extraction Arm FX2 75 ESD/EX



Other mounting examples:

Left: Shelf mounting with FX2-Up-Low arm and following accessories:

-FX2-Rench bracket kir

Right: Floor mounting with FX2-Up-Low arm and following accessories:

-FX-Classic bracket

-FX-Cut2fit extension-L1100